

GET READING! • BE CREATIVE! • HAVE FUN!

THE ADVENTURES OF CAPTAIN UNDERPANTS
WEEK 4

### THIS WEEK'S ACTIVITIES

- Brain Jots!
- Draw It!
- SUPA Solver!
- Fun with Friends!
- Wild Page!
- Color It!



#### MORE FUN ONLINE

#### **FOR PARENTS**










**₩**SCHOLASTIC

## BRAIN JOTS! THE ADVENTURES OF CAPTAIN UNDERPANTS



He's faster than a speeding waistband, more powerful than boxer shorts, and able to leap tall buildings without getting a wedgie! Meet Captain Underpants in the first book in the bestselling series!

#### WHAT PART OF SCHOOL IS YOUR FAVORITE AND WHY?

#### WHAT TEACHER AT YOUR SCHOOL COULD BE A SUPERHERO AND WHY?

#### 2022 CAMP READS













Week 1

Week 2

Week 3

Week 4

Week 5

Week 6





# SUPA SOLVER! IT'S ALL IN THE NAME!

How many words can you create using the letters in Captain Underpants?

### **CAPTAIN UNDERPANTS**

 -	
-	
 _	
-	
_	
-	
_	







## WILD PAGES! WHAT COULD POSSIBLY GO WRONG?

Challenge yourself to fill in the blanks correctly OR get silly and add in your own crazy words!

¥'=	
71	"," said Harold. "I think this
	might be the we ."
兴	might be the we"  He the " lever
	with all his might. Suddenly, the
-M	2000 began to and
3WS	The laser turned, and
	of the off in
MM	all  "It's gonna!" cried Harold.
4	"It's gonna !" cried Harold.
24	"RUN FOR YOUR!"
13	
11/~	Ma (case)
1/3	
1/2	n n
	(0')
	TRC' - 1-12
	7 F F F F F F F F F F F F F F F F F F F
	0000
0	300
ic Bs	ENTER SOLUTION OF THE PARTY OF
Bog Bog	STREET BY
OB	
- B	
	a la
11/2	
100	*
7	





# DRAW IT! DRAW YOURSELF AS A SUPERHERO!



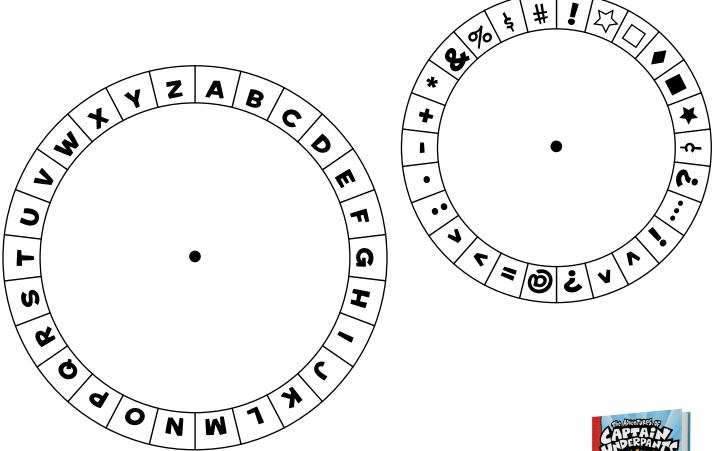
# FUN WITH FRIENDS! SUPER CODES!

Create and decipher secret codes with your friends!

Cut out each circle. Place the smaller one on top of the larger circle. Ask an adult to help you poke a hole through the center and then secure it with a paper fastener or paper clip.

Turn the smaller circle to match any symbol to the letter A. That will be your "key" symbol. You have to tell your friend the key symbol so that they can decipher your coded message.


Once you know what your message is, spell it out using the symbols instead of the letters and give it to your friend to decode!







### **COLOR IT!**



### **READ THE BOOK OF THE WEEK!**



**■** SCHOLASTIC